

Self-Propelled Telescopic Booms

SX-105 XC[™] & SX-125 XC[™]

Specifications

| Models | SX-105 XC [™] | | SX-125 XC | тм |
|---------------------------------------|------------------------|---------|-------------|---------|
| Measurements | US | Metric | US | Metric |
| Working height maximum* | 111 ft 2 in | 34 m | 131 ft 2 in | 40.1 m |
| Platform height maximum | 105 ft | 32 m | 125 ft | 38.1 m |
| Horizontal reach maximum | 80 ft | 24.38 m | 80 ft | 24.38 m |
| Below ground reach | 8 ft 10 in | 2.69 m | 8 ft 10 in | 2.69 m |
| A Platform length - 8 ft model | 3 ft | 0.91 m | 3 ft | 0.91 m |
| Platform length - 6 ft model | 2 ft 6 in | 0.76 m | 2 ft 6 in | 0.76 m |
| A Platform width - 8 ft model | 8 ft | 2.44 m | 8 ft | 2.44 m |
| Platform width - 6 ft model | 6 ft | 1.83 m | 6 ft | 1.83 m |
| A Height - stowed | 10 ft | 3.05 m | 10 ft | 3.05 m |
| ▲ Length - stowed | 46 ft 9 in | 14.25 m | 46 ft 9 in | 14.25 m |
| Length - transport (jib tucked under) | 40 ft | 12.19 m | 40 ft | 12.19 m |
| ▲ Width - axles retracted | 8 ft 2 in | 2.49 m | 8 ft 2 in | 2.49 m |
| Width - axles extended | 12 ft 11 in | 3.94 m | 12 ft 11 in | 3.94 m |
| ▲ Wheelbase | 13 ft 6 in | 4.11 m | 13 ft 6 in | 4.11 m |
| Ground clearance - center | 15 in | 38.1 cm | 15 in | 38.1 cm |

Productivity

| • | | | | | |
|---|--------|---------------------------|----------|----------------------|----------|
| Maximum lift capacity - unrestric | ted | 660 lb | 300 kg | 660 lb | 300 kg |
| - restricted | d | 1,000 lb | 454 kg | 1,000 lb | 454 kg |
| Platform rotation | | 160° | | 160° | |
| Vertical jib rotation - up/down | | 135° | | 135° | |
| Turntable rotation | | 360° continuous | | 360° continuous | |
| Turntable tailswing - axles retract | ted | 1 ft 10 in | 0.56 m | 1 ft 10 in | 0.56 m |
| - axles extend | ded | 3 ft 4 in | 1.02 m | 3 ft 4 in | 1.02 m |
| Drive speed - stowed | | 3.0 mph | 4.9 km/h | 3.0 mph | 4.9 km/h |
| - raised (below 125 f | t) | 0.38 mph | 0.6 km/h | 0.38 mph | 0.6 km/h |
| Gradeability - stowed** | | 40% | | 40% | |
| Turning radius - axle retracted: inside outside | side | 26 ft 4 in | 8.03 m | 26 ft 4 in | 8.03 m |
| | utside | 32 ft 8 in | 9.96 m | 32 ft 8 in | 9.96 m |
| Turning radius - axle extended: ins | ıside | 9 ft 6 in | 2.9 m | 9 ft 6 in | 2.90 m |
| | utside | 20 ft 3 in | 6.17 m | 20 ft 3 in | 6.17 m |
| Controls | | 12 V DC proportional | | 12 V DC proportional | |
| Tires - RT lug | | 385/75 D22.5 16 ply HD FF | | 445D50/710 HD | |
| | | | | | |

Power

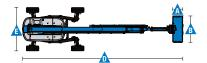
Power source Deutz TD2.9 L4, 74 hp (55 kW), Tier 4 final Deutz TD2011L04i, 74 hp (55 kW), Tier 4 initial Perkins 854F-E34T, 74 hp (55 kW), Tier 4 final Perkins 1104D-44T, 74 hp/83 hp (55 kW/62 kW), Tier 3 Auxiliary power unit 12 V DC 12 V DC 208 L Hydraulic tank capacity 55 gal 208 L 55 gal Fuel tank capacity 151 L 151 L 40 gal 40 gal Weight***

42,549 lbs

Standards Compliance

ANSI/SAIA A92.20, CSA B354.7, GB 25849, EN 280, AS/NZS 1418.10

19,300 kg





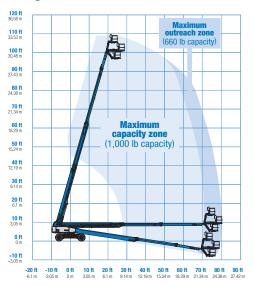
45,636 lbs

20,700 kg

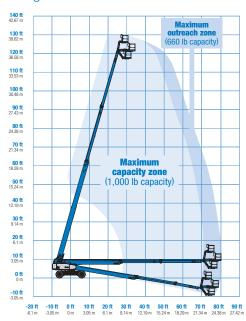




Range Of Motion SX-105 XC



Range Of Motion SX-125 XC™



^{*} The metric equivalent of working height adds 2 m to platform height. U.S. adds 6 ft to platform height.

^{**} Gradeability applies to driving on slopes. See operator's manual for details regarding slope ratings.

^{***} Weight will vary depending on options and/or country standards.



Self-Propelled Telescopic Booms

SX-105 XC[™] & SX-125 XC[™]

Features

Standard Features

Measurements

SX-105 XC™

- 111 ft 2 in (34 m) working height
- 80 ft (27.43 m) horizontal reach
- 660 lbs (300 kg) unrestricted and 1,000 lbs (454 kg) restricted lift capacity

SX-125 XC™

- 131 ft 2 in (40.10 m) working height
- 80 ft (27.43 m) horizontal reach
- 660 lbs (300 kg) unrestricted and 1,000 lbs (454 kg) restricted lift capacity

Productivity

- Mini XChassis[™] extendable axles
- 5 ft (1.52 m) jib boom
- Self-leveling platform
- 160° hydraulic platform rotation
- Proportional joystick controls
- Hydraulic oil cooler
- Drive enable
- AC power in the platform
- Horn
- Hour meter
- Tilt alarm
- Descent alarm
- 360° continuous turntable rotation
- Positive traction 4WD
- Two speed wheel motors
- Four wheel high angle steer
- Four steering modes: front, rear, crab and coordinated
- On board full diagnostics and engine monitoring display
- Telematics ready connector
- Platform Load sense system
- Entry Toeboard
- Lift Guard[™] Contact Alarm

Power

- 12 V DC auxiliary power
- Auto engine fault protection
- Swing out engine tray
- Welder Ready 12 kW Generator
- Alarm package

Easily Configured To Meet Your Needs

Platform Options

- Steel 6 ft (1.83 m) platform with side swing gate
- 8 ft (2.44 m) tri-entry platform with side swing gate (standard)

Drive/Steer

- 4WD (standard)
- 4WS (standard)

Engine Options

- 74 hp (55 kW) Deutz turbo diesel, T4f
- 74 hp (55 kW) Deutz turbo diesel, T4i*
- 74 hp (55 kW) Perkins turbo diesel, T4f
- 74 hp/83 hp (55 kW/62 kW) Perkins turbo diesel, T3*

Tires

• Rough terrain foam-filled (standard)

Options & Accessories

Productivity Options

- Half-mesh platform inserts
- Platform top auxiliary rail
- Hostile environment kit
- Thumb rocker steer
- Light package
- Pipe cradle (pair)**
- Panel cradle package
- Lockable platform control box cover
- Operator Protective Structure**
- Fall Arrest Bar

Power Options

- Cold weather kit
- Diesel scrubber/catalytic muffler***
- Intake air pre-cleaner

* T3/T4i Available in limited region

** Available through aftermarket parts only

*** T3/T4i Only

Genie United States

6464 185th Ave. NE Redmond, WA 98052

Telephone +1 (425) 881-1800 Toll Free in USA/Canada +1 (800)-536-1800

Fax +1 (425) 883-3475

Distributed By:

Effective Date: January, 2017. Product specifications and prices are subject to change without notice or obligation. The photographs and/or drawings in this document are for illustrative purposes only. Refer to the appropriate Operator's Manual for instructions on the proper use of this equipment. Failure to follow the appropriate Operator's Manual when using our equipment or to otherwise act irresponsibly may result in serious injury or death. The only warranty applicable to our equipment is the standard written warranty applicable to the particular product and sale and we make no other warranty, express or implied. Products and services listed may be trademarks, service marks or trade names of Terex Corporation or its subsidiaries in the USA and many other countries. Terex, Genie and AWP are registered trademarks of Terex Corporation or its subsidiaries. © 2017 Terex Corporation.

S100 0210L. Part No. 109370 WWW.geniellift.com